

The compact turbine system for highest demands in terms of efficiency and ecology in hydropower





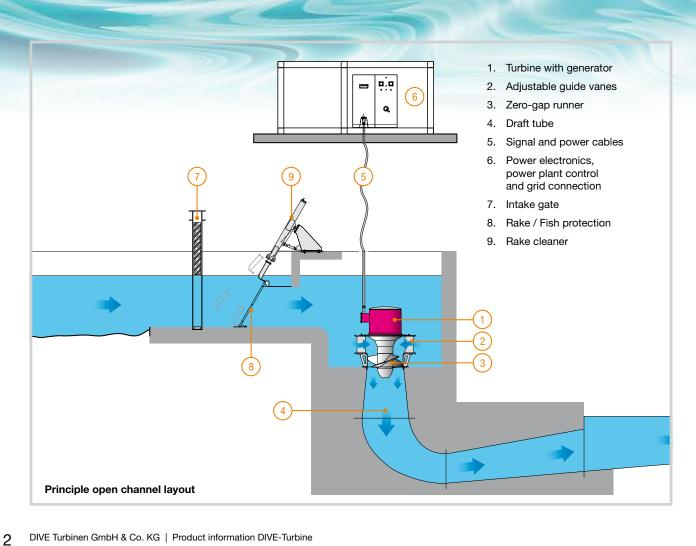




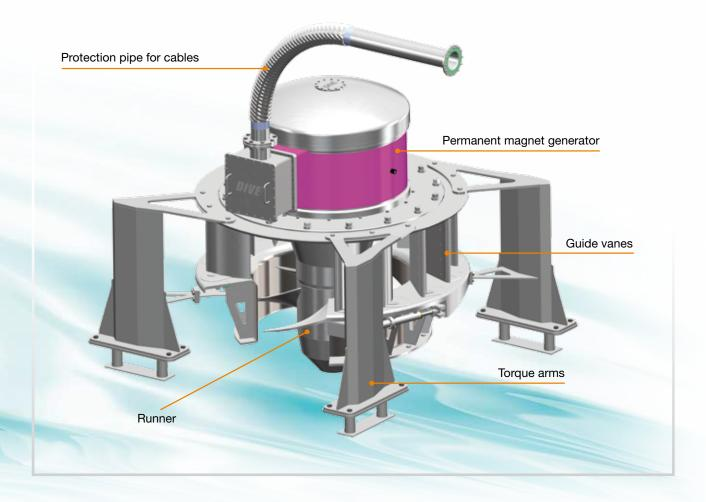


Milestones	
2006	Commissioning DIVE-Turbine prototype
2007	First customer order from Austria
2011	DIVE-Turbine in Chile
2012	First DIVE-Turbine in a pressure chamber
2014	Three DIVE-Turbines in the megawatt category
2015	DIVE-Turbine in Croatia
2017	45 DIVE-Turbines in 9 countries

Turbine parameters				
Nominal power	30 kW - 4000 kW			
Head	2,00 m - 60,00 m			
Discharge	0,60 m³/s - 40,00 m³/s			
Runner diameter	0,50 m - 3,50 m			
Diameter incl. guide vanes	1,00 m - 6,00 m			
Height incl. generator	0,80 m - 5,00 m			
Weight incl. generator	1,20 t - 40,00 t			



Technology

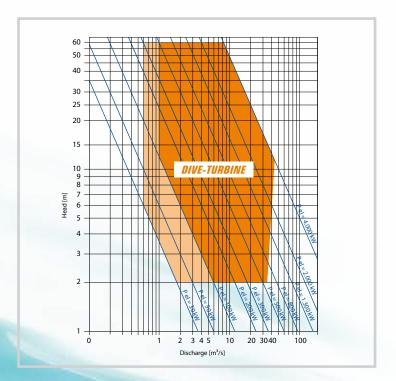



Characteristics	Technical benefits	Benefits for operator and owner
Compact turbine and generator unit completely submerged	 + No turbine house required + Minimum cost of civil works + Save operation in flood-areas 	Reduced investment
Direct-drive, free of mechanical transmission	 + Minimum noise and vibration + Free from maintenance and free from wear and tear + No gearbox or belt-drive losses 	Hydropower in residential areas
Single bearing unit for turbine and generator	 Permanent lubrication of bearing unit in oil bath Leakage of lubricants (oil) impossible No danger in cases of runaway speed and grid interruption 	Minimum operational cost and risk
Wear and tear free sealing system	 + No necessity of a costly sealing system + Free from maintenance and free from wear and tear + Save operation in saline and dirty water 	Maximum technical availability and no risk at flood situations
Fixed runner blades	 No maintenance and wear-intense pitching of the runner Runner design optimized for max. efficiency Zero-gap and fish friendly runner 	Better chance of gaining approval due to a fish friendly power plant
Double regulation by variation of speed and pitching of the guide vanes	 + High efficiency at part-load (reduced flow) + Fish friendly hydropower plant operation + Discharge from 10% to 100% 	High annual revenue
Components in contact with water made of stainless steel	+ High resistance against wear and corrosion	High durability of the main components (e.g. runner and guide vanes)


Range of application

Applications

- New hydropower plants
- Reactivation of existing hydropower plants
- Modernization and repowering of existing hydropower plants
- Integration into:
 - + existing weir structures (residual / ecological flow)
 - + existing buildings
 - + irrigation channels
 - + thermal units
 - + cooling circuits
- Fish friendly hydropower plants, e.g. shaft power plants
- Hydropower plants with open channel or pressure pipe

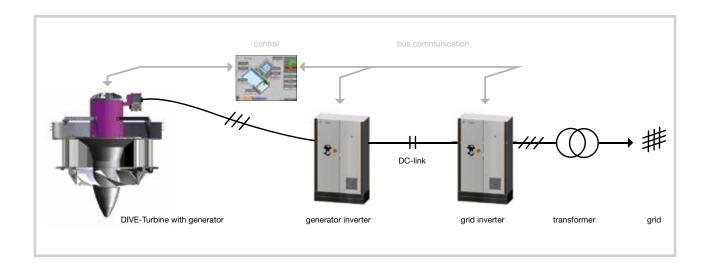






Electrical engineering

Characteristics	Benefits
Speed variable operation with frequency converters (for power plants with only one turbine and / or variable discharge)	 Dynamic adaptation to the specifications of grid-operators from cos φ 0,85 to cos φ 1 Feed-in according to the country specific grid code Optimized power plant operation High efficiency at the whole range of operation
Fixed speed operation with direct grid connection (for power plants with multiple turbines and / or constant discharge)	 + Maximum output at 80-100% discharge + Very robust solution + Cost optimization
Customized coding of control system	+ User-friendly operation+ Support of commissioning on site
Fully automatic operation	 Support of the power plant operation via remote control and remote service Minimum operating expense





Flexible layout of control cabinets Location of control cabinets independent of turbine's location, e.g. flood-proof



Small space requirement - only for auxiliary equipment e.g. control cabinet and hydraulic unit



User interface in many languages incl. data storage

Scope and service



Engineering and design



Manufacturing



Assembly and quality control



Shipment and transport



Installation



Commissioning


Optional services



Consulting during permission process



Funding concepts



Flow simulation and hydraulic optimization



Power plant design



Fish friendly power plants



Extension of warranty and service up to 20 years



DIVE Turbinen GmbH & Co. KG

Am Grundlosen Brunnen 2 63916 Amorbach Germany

phone: +49 9373.9749-42 fax: +49 9373.9749-49

email: info@dive-turbine.com web: www.dive-turbine.com